REMUNERATION POLICY

Introduction

This remuneration policy approved by the Board of Directors on 17 April 2024, as drawn up by the Nomination and Remuneration Committee of the Board of Directors on 9 April 2024, sets out the principles and guidelines with respect to the remuneration of MFE-MEDIAFOREUROPE N.V. (hereafter MFE) for the year 2024.

The Remuneration Policy is based on the conviction that there is a close connection between the remuneration of the Chief Executive Officer, the Executive Directors, the company performance and the creation of value over the medium and long term.

In this regard, the pursuit of a Remuneration Policy capable of directing business strategy and ensuring full consistency between overall "management" compensation and company performance is a key element for meeting investor expectations and strengthening the confidence of all stakeholders.

Following the Redomiciliation to the Netherlands, the MFE Remuneration Policy has been designed taking into account all applicable laws and regulations, such as Art. 2:135a of the Dutch Civil Code (DCC), the Dutch Corporate Governance Code (DCGC), and the Articles of Association of the Company.

Executive Summary: Key elements of the Remuneration Policy for CEO, Executive Directors and non Executive Directors

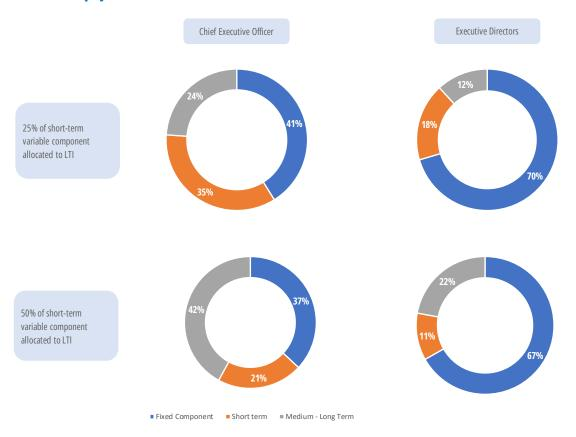
Fixed Component	Purposes and Main Characteristics	 Compensates responsibilities assigned, experience and distinctive skills possessed. Is in line with the best market practices and such as to guarantee an adequate level of retention. 		
		CEO	1,408,000	
	Amount	Executive Directors	Pay linked to the significance of the position.	
		• Ensures a direct link between remuneration and performance results; its purpose is to reward the achievement of corporate and personal objectives.		
	Purposes and Main Characteristics	• The system of correlation with the Company's results ensures financial balance and the incentive function of the plan.		
Variable short- term component		• The upfront allocation of a portion of the medium-long term component aims to encourage sustainable performance over time.		
	Mechanism of correlation with Group results	Group Net Profit and Italy EBIT		
	Amount	CEO	1,600,000 Maximum incidence of short term incentive on fixed remuneration: 107%	

		Executive Directors	560,000 Maximum incidence of short term incentive on fixed remuneration: 32% (average)	
	Performance Objectives	CEO	Net Financial Position (45%), Group EBIT (45%) and ESG Scorecard (10%)	
		Executive Directors:	Defined according to the scope of assigned responsibility + ESG Scorecard	
	Reference	Budget (which corresponds to a 100% payout).		
	Payout scale	Performance range: 91% - 105% Payout range: 10% – 125% (0 if performance <91%)		
	Claw-back and Malus	The plan's regulations allow the Company to utilise the clawback and malus clauses, which enable the Company, under certain circumstances, to decrease the variable remuneration awarded or clawback variable remuneration already paid, in whole or in part.		

	Purposes and Main Characteristics	• Ensures the growth of the Company's value and the achievement of results sustainable over time, the loyalty of the Executive Directors, the alignment of the objectives of management with those of the shareholders and the support to the ESG Group Strategy.	
		• Under the plan, recipients may choose to convert 25% or 50% of their short term target bonus to the long term incentive plan into rights to receive shares of the Company; at the same time, the Company attributes a corresponding number of rights to the beneficiary (by means of a matching right).	
Variable, medium/long- term component	Amount	Depending on the short-term portion that the recipients choose to convert, which is doubled by means of the matching right. Maximum incidence of long-term incentive on fixed remuneration: CEO 142%; AE 43% (average)	
	Performance Objectives	Free Cash Flow of the Group over the three-year period (40%), Adjusted Group Net Profit over the three-year period (40%), relative Total Shareholders Return (10%), ESG (10%)	
	Reference	Three-year forecast for economic and financial indicators (which corresponds to a 100% payout); Competitor panel for TSR, Group ESG Target.	
Payout scale		Performance range: 75% - 125% Payout range: 50% - 125% (0 if performance <75%)	

	Vesting	The performance is assessed with a time horizon of three years for each assignment cycle.
	Lock-Up	20% of the shares earned are subject to a lock-up period of two years.
	Claw-back and Malus	The plan's regulations allow the Company to utilise the clawback and malus clauses, which enable the Company, under certain circumstances, to decrease the variable remuneration awarded or clawback variable remuneration already paid, in whole or in part.
Non -Executive Directors	Amount	40,000 € (raised to 60,000 € for the Chairman). Fee of 40,000 € (raised to 50,000 € for the Chairmen) is added for the members of each internal board committee

Theoretical pay mix



Governance model

Bodies and/or individuals involved

The MFE Remuneration Policy is defined clearly and transparently through a shared process involving the Board of Directors, the Nomination and Remuneration Committee, the Shareholders' Meeting and the relevant company department (Central Human Resources, Operations, Technologies and Procurement Department).

The Board of Directors, following proposals by the Nomination and Remuneration Committee, establishes the general compensation policy for the Chief Executive Officer and the other Executive Directors. The Executive Directors do not participate in the discussion and approval of the Remuneration Policy by the Board of Directors.

The Shareholders' Meeting approves the Remuneration Policy at least every four years and in case of any amendments. From 2020, the resolution of the Shareholders' Meeting on the Remuneration Policy is binding, while the Remuneration Report is subject to a non-binding advisory vote by the Shareholders' Meeting.

The Board of Directors is directly responsible for the implementation of the remuneration policy of the Chief Executive Officer and the other Executive Directors for the position they hold in MFE. The CEO and the Central Human Resources, Operations, Technologies and Procurement Department oversee the application of the Remuneration Policy of the Executive Directors.

The authority to establish remuneration for Non-Executive Directors is vested in the Shareholders' Meeting.

As provided for by Art. 2:135a (4) and (5) DCC, any temporary derogations from remuneration policies can only apply in exceptional circumstances, such as where derogation from the Remuneration Policy is necessary to pursue long-term interests and overall sustainability or market longevity and must nevertheless be in line with the principles which guide the Company Remuneration Policy. In such case, the Board of Directors will pass a resolution for a temporary derogation in remuneration matters, as referred to in chapter 3 of this Remuneration Policy, after receiving the opinion of relevant Committees. Also to this effect, the Board of Directors consults experts of professional renown and know-how, after having ascertained their independence and freedom from any conflicts of interests.

Nomination and Remuneration Committee

The Nomination and Remuneration Committee includes three non-executive and independent directors, with proved experience and competences in financial and legal matters whose term in office lasts until the expiry of the mandate of the entire Board of Directors.

The Committee, concerning **remuneration**, fulfils the following tasks:

- in accordance with provision 3.1.1 of the Dutch Corporate Governance Code ("Code"), submits a clear and understandable proposal to the Board of Directors concerning the remuneration policy to be pursued with regard to the Directors. The Board of Directors should present the policy (it should include the matters referred to Section 2:135a of the Dutch Civil Code DCC) to the Shareholders' Meeting for adoption;
- prepares the remuneration report pursuant to Art. 2:135b of the DCC and provision 3.4.1. of the DCG;
- periodically evaluates the adequacy, overall consistency and actual adoption of the Policy concerning individual Board Directors, adopted by the Company, submitting related proposals to the Board of Directors;
- gives a prior non-binding opinion on proposals related to the compensation and on establishing performance goals related to the variable part of the compensation package of the Chief Executive Officer;

• makes proposals to the Board of Directors concerning the criteria, categories of beneficiary, amounts, terms, conditions and procedures for the share-based remuneration plans.

Intervention by Independent Experts

On a regular basis, both the relevant company department (Central Human Resources, Operations, Technologies and Procurement Department) and the Nomination and Remuneration Committee analyse the fairness and competitiveness of the remuneration packages of the Chief Executive Officer, in overall terms and for each component. They also consult independent external advisors free from conflicts of interest and/or companies specialised in executive remuneration that are recognised for their reliability and for the comprehensive nature of their databases used for national and international comparisons and their use of standard methodologies to assess the complexity of assigned roles and powers.

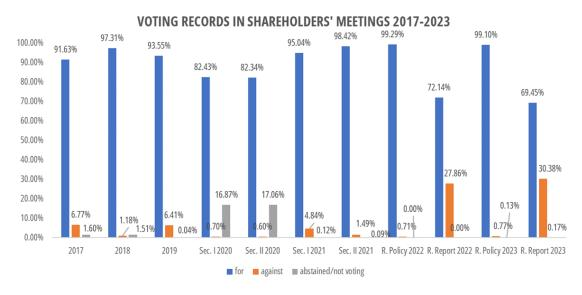
Voting record on the Remuneration Policy

In recent years, the Nomination and Remuneration Committee has paid increasing attention to the voting record of the Shareholders' Meeting on the Remuneration Policy and has given increasing importance to the recommendations on remuneration expressed by proxy advisors. In doing so, it has developed engagement activities and gradually introduced improvements in its policies so as to guarantee maximum alignment with international best practices.

In 2020, the Shareholders' Meeting was convened for the first time to express a consultative vote on the second section of the Report on Remuneration, related to the compensation paid in 2019.

Despite there being essentially zero votes against, conversations with the Proxy Advisors and consideration of their recommendations led the Group to increase the level of disclosure within this Report, with particular reference to the targets of the incentive systems, a feature that also distinguishes this year's Report.

This improvement trajectory has led to a gradual increase in shareholder consent, above 99%, as shown in the following graph related to Remuneration Policy.



^{*}The votes of the years 2017-2019 refer to the Remuneration Report in its entirety; starting from 2020, separate voting has been introduced for the two sections.

Main changes in the Remuneration Policy

The main changes introduced by this Remuneration Policy concern the CEO's remuneration and the long-term incentive plan. After considering the growing complexity and dimension managed by the group, deriving from the internalization process, it was considered to revise the remuneration of the CEO of MFE. For this, a remuneration benchmark was commissioned to a primary consultancy firm, which confronted the CEO's remuneration with some peer European companies. After this consultation, it was decided to redetermine the CEO's remuneration to make it more coherent with the ones in the market. The proposed increase regarded the short-term variable component of the remuneration (increased to 1.6 million euro), since its incidence on total was not aligned with peers. This way, also thanks to the allocation of part of this component to the long-term variable bonus and the subsequent matching by the company, the results are a better alignment between the remuneration of the CEO and the company performance and a pay-mix in line with the market best practices.

With reference to the medium-long term incentive plan, this policy proposes a new medium-long term incentive and fidelity plan, which the Shareholders' meeting will be asked to approve on 19 June 2024. With the new plan two important features are introduced. Firstly, an ESG objective is added among the performance objectives, and this is meant to furtherly strengthen the ESG strategy that the group is pursuing in the last years, oriented towards the protection of the environment and the maintenance of the excellence levels reached in the valorisation of human capital and diversity, that are of great importance to MFE. The TSR objective has also been made more challenging, determining the target at a higher level than the median in the panel of European media companies against which to measure the relative positioning of the Company's TSR. Secondly, the type of shares involved in the plan is redefined, providing for the attribution of only "MFE A" shares, instead of the two types of shares currently allocated.

Furthermore, this Policy contains an update of the information and an adaptation of the targets and of the ESG objectives in the short-term incentive plan.

Scope and Principles of the Remuneration Policy

The Remuneration Policy is inspired by the following objectives and guiding principles:

- Alignment with the business strategy
- Attraction and retention of valuable staff
- Link with performance and value creation
- Consistency and fairness

Alignment with the business strategy	Values, skills and conduct aligned with the business strategy are reinforced by having an overall compensation structure that includes a balanced package of fixed and variable, material and non-material components. This allows for an appraisal of the responsibilities and criticalities of the position held, the quality of the professional contribution and the results achieved in the short and medium/long term.
Attraction and retention of valuable staff	MFE believes the Remuneration Policy is a key vehicle for attracting, retaining and motivating key staff and for contributing to the creation of sustainable value over the medium and long term for all stakeholders. To this end, the Remuneration Policy is structured taking into account scenario analyses and to

	guarantee competitiveness with the outside market and to ensure internal equity, also consistently with the defined performance.
Link with performance and value creation	The use of a variable component of the remuneration, split into a short-term and a medium-long-term (share-based) component, makes the Remuneration Policy consistent with the creation of sustainable value for its shareholders and the growth of the market price of MFE's shares.
Consistency and fairness	Compensation tools are coherently structured to ensure fairness in terms of the level of responsibility assigned and contribution to the Group's performance and are monitored taking into account pay ratios within the Company.

The Remuneration Policy is defined consistently and in order to support the achievement of the Company's main strategic objectives:

- consolidating the leadership in the nationwide core business by providing a distinctive broadcasting service model, maximising commercial value, streamlining production processes and overseeing regulatory and infrastructural development;
- evaluating development opportunities for supranational media activities (mainly in OTT, AD Tech and Content).
- the pursuit of sustainability-oriented growth, focusing on protecting the planet, valuing people through the recognition of diversity and the protection of their well-being, and on the dissemination of an ESG-oriented culture and values through its communication channels.

In order to do this, the Policy provides a steady balance between short and long-term, fixed and variable components, and benefits.

In a market as mature as free-to-air television, variable components aim to reward high profitability — which is essential for creating value for shareholders — and cash generation, and ultimately to support the company's growth strategy. Alongside these indicators, the specific performance objectives assigned to Key Management Personnel under the short-term incentive system based on each of their organisational responsibilities enable the Group to perform its key objectives, with particular reference to the leadership in the advertising market and to the cost reduction. Starting from 2022, in addition to the traditional financial indicators, non-financial indicators have been added, aimed at guiding and supporting the Group's sustainability strategy.

Using exclusively share-based medium/long—term incentive instruments helps to direct performance towards creating sustainable value over time. This aim is further supported by extending the vesting and lockup period to a total of 5 years, starting from 2021.

Consistency between Remuneration Policy and People Strategy

The Group's Remuneration Policy has been drawn up to be consistent with human resource management and enhancement policies, which recognise the essential role played by the professional contribution of the Group's people in ensuring business success and development. The Group therefore manages its human resources by respecting the personality and professionalism of each employee, enhancing and developing their professional skills and abilities, and protecting their mental and physical well-being (also in terms of occupational health and safety), all the while promoting loyalty, trust and rejecting all forms of discrimination and exploitation.

Each employee's pay is determined by an assessment carried out by the Human Resources Department and by the Business Managers which, to ensure that internal pay is competitive with the market benchmarks, considers the area of responsibility, the task performed and principles of fairness within the Group, as well as targeting the attraction and retention of key staff.

In assessing the fairness and competitiveness of remuneration packages, the Group uses the research tools and pay benchmarks provided by leading consultancy firms.

For variable components in particular, the Policy sets profitability targets to serve as a homogenous, coherent and consistent criterion for all compensation instruments used. For instance, it determines the entry point and/or penalty in each of the top manager and executive incentive systems, and is the parameter used as the basis for calculating the company bonus paid to the rest of the workforce.

In particular, from a Pay for Performance perspective, the penalties for only partially achieving the target productivity are proportional according to each employee's level of responsibility and thus the differing impacts they can have on the Group's profits (CEO 100%, Executive Directors and first and second-grade Executives 50%, Other Directors 25%, Middle Manager and Work Officer 0%).

The Group Remuneration Policy inspires the development of principles and criteria underlying the policies applied to all the companies belonging to the Group so that there is consistency among all the remuneration systems of the Group.

In a total reward perspective all employees, regardless of their category, also benefit from numerous welfare and wellbeing services, including health care and supplementary pension plans.

Social Acceptance

The perspective and input of internal and external stakeholders have been taken into account in defining and implementing the Remuneration Policy. In the last years the Group has given increasing importance to the recommendations on remuneration expressed by proxy advisors and investors, pursuing a path of continuous improvement, which led to obtaining an excellent level of AGM's approval on the 2023 Remuneration Policy, with 99.10% of favourable votes.

Composition of the Remuneration of the Chief Executive Officer and the other Executive Directors

Reference Peer Group

As part of the assessment of the competitiveness of the CEO's remuneration, with the support of a leading consultancy firm specialized in Executive Compensation, a reference Peer Group has been defined consisting of 13 European companies belonging to the Tel.Co., Media & Entertainment sector listed on regulated markets, on which a remuneration benchmark was analysed.

The companies were identified on the basis of dimensional criteria (capitalization, turnover, number of employees).

Peer Group	WPP, Telecom Italia, Publicis Groupe, Vivendi, RTL Group, Lagardère,
	Koninklijke KPN, ITV, Prosiebensat 1 Media, Informa, Television Francaise 1,
	Metropole Television, RCS Mediagroup

Structure of Remuneration

The structure of the remuneration of the Chief Executive Officer and the other Executive Directors comprises the following components:

Fixed component	0	it is defined with reference to the responsibilities assigned and distinctive competencies possessed
	0	it is monitored periodically against market benchmarks to guarantee an adequate level of retention
Variable short-term component	0	it ensures a direct link between remuneration and performance results; its purpose is to reward the achievement of corporate and personal objectives.
Variable medium/long- term component	0	it ensures the growth of the Company's value and the achievement of results sustainable over time, the loyalty of the Board of Directors and the alignment of the objectives of management with those of the shareholders.
Benefits	0	include non-monetary forms of remuneration, complementing the other remuneration elements; they provide for competitive advantage and address the various needs of the executive (welfare and improved quality of life).

Fixed component

The fixed remuneration of the Chief Executive Officer and the other Executive Directors is defined in relation to the responsibilities assigned, the complexity of the position, the experience and distinctive competence of each person. It is periodically monitored against market benchmarks, in particular through the use of remuneration

databases prepared by a leading consulting firm specialised in remuneration, in order to ensure adequate retention. The weight of the fixed component, a distinctive characteristic of the Company, is instrumental in preventing actions based on short-term opportunities.

The fixed component is subdivided into:

- Gross annual compensation (GAC), related to the significance of the position, which the Chief Executive Director and the other Executive Directors receive if they are employees of the company.
- Compensation the CEO receives for the position of "Director charged with specific tasks" and the other Executive Directors as members of the Management Board. This compensation is set to 40,000 euros gross per year for the position of Director to which a compensation of 1,000,000 euros gross per year is added for the CEO for the specific position. The Board of Directors will determine the compensation for the Directors charged with specific tasks, in line with this Policy. For the specific positions assigned with reference to the subsidiaries, the competent Boards may determine, in each specific case, the relevant remuneration.

Variable short-term component

The Annual Incentive System adopted by MFE, called SIA, is applicable to the Chief Executive Officer, the other Executive Directors and all Group Executives. This system has the main objective of strengthening and guaranteeing the alignment between how individuals act and short-term company objectives.

The SIA plan is governed by a specific regulation, distributed to each participant, which sets out all the detailed principles of the underlying the system, including the accessory clauses provided by the best practices on incentive matters.

In particular, the plan provides that for each recipient, objectives will be set that relate to their own area of responsibility. The extent to which these individual objectives are achieved will determine the actual bonus paid out, taking into account the target value set for each manager. Deductions may be made to this target value if certain productivity thresholds are not met, as illustrated below.

Mechanism of correlation

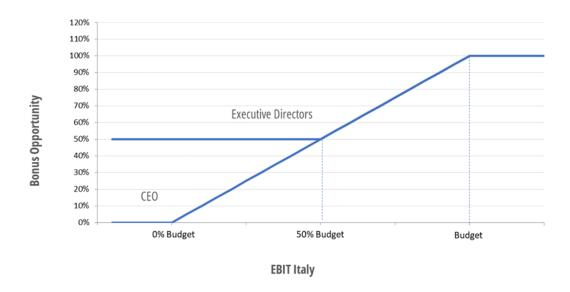
Starting from 2019, a single correlation mechanism has been applied to both the Chief Executive Officer and the other Executive Directors, between the Group's economic results and the amount of payable incentives; this can determine a reduction in their target value, based on the performance of two parameters of the financial statements: Group Net Profit and EBIT Italy. ⁵⁶ In addition to being consistent with the principle of internal equity, this single mechanism makes it possible to align the managerial actions towards achieving challenging and shared performance targets among all system recipients.

In particular:

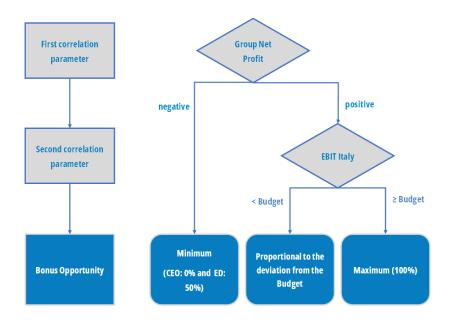
iii particaia

- If Group Net Profit is negative, the short-term variable component will be reduced to zero for the Chief Executive Officer and will be reduced by 50% for other Executive Directors.
- If Group Net Profit is positive, the target value may be reduced based on the extent to which EBIT Italy deviates from the corporate budget value, subject to the following scale:

⁵⁶ For this calculation, pro-forma EBIT was used net of the components of the variable incentive systems based on the profitability parameter



This correlation mechanism with the Company's financial results, as described above and illustrated in the following diagram, therefore allows the actual bonus opportunity to be reduced if the Company's financial results are unsatisfactory; this can be reduced to zero for the Chief Executive Officer and by 50% for the other Executive Directors.



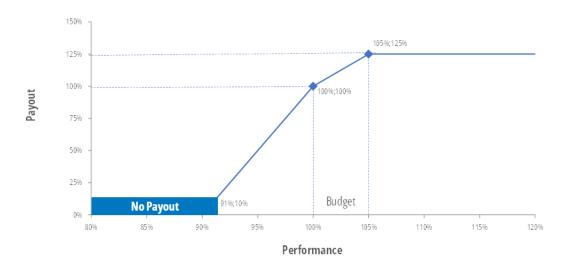
Set objectives

Depending on the responsibilities associated with the role, quantitative objectives of a mainly financial nature, set out in a specific sheet and each with a defined relative weight, are assigned to each recipient of the system, as explained in the following paragraphs.

For the purpose of paying the incentive, once any penalty has been applied through the target correlation mechanism to the Company's results, the relative performance in percentage terms is measured independently

for each objective. A correlation scale is applied to it, which determines the relative payout level. This scale rewards performance at least equal to 91%, which corresponds to the payment of 10% of the value of the bonus associated with each objective. On the other hand, the maximum payment is earned when a performance of more than or equal to 105% is achieved; this level corresponds to the payment of 125% of the bonus value associated with each objective.

The following graph illustrates the correlation between performance and payout: this scale applies to all objectives set for incentive system recipients:



The quantitative objectives are set for the Chief Executive Officer and for the other Executive Directors depending on the responsibilities related to the role.

Starting from 2022, alongside the traditional indicators of an economic / financial nature, non-financial indicators have been added, linked to the sustainability strategy pursued by the Company and related to the Environmental Social and Governance areas. These indicators make up the "ESG" objective which has a total weight of 10% on the objective sheet and is composed of the following scorecard:

Area	Weight	Objective	Target	Performance Payout Scale
Social	3%	Hours of training on ESG issues	1h average per person	Standard – see the graph above
Governance	4%	Number of Managers with SIA ESG KPIs	50 Managers	$\geq 70 \longrightarrow 125\%;$ $\geq 65 \longrightarrow 120\%;$ $\geq 61 \longrightarrow 115\%;$ $\geq 58 \longrightarrow 110\%;$ $\geq 55 \longrightarrow 105\%;$ $\geq 50 \longrightarrow 100\%;$ $\geq 45 \longrightarrow 80\%;$ $\geq 40 \longrightarrow 50\%;$ $\leq 40 \longrightarrow 0$
Social	3%	Gender Pay Gap	97%	100% → 125%; 99% → 120%;

Area	Weight	Objective	Target	Performance Payout Scale
				$98\% \rightarrow 110\%;$ $97\% \rightarrow 100\%;$ $96\% \rightarrow 80\%;$ $95\% \rightarrow 60\%;$ $94\% \rightarrow 40\%;$ $\leq 93 \rightarrow 0\%;$

The objectives proposed for the Chief Executive Officer and the other Executive Directors who are a beneficiary of the SIA plan are outlined below:

	GROUP NET PROFIT			
Correlation parameters on the Company's performance for re- determining targets if necessary	EBIT ITALY			
determining targets if necessary				
Position	Target	Weight		
CEO	Group EBIT Group Net Financial Position Objective ESG	45% 45% 10%		
	Executive Directors			
Position	Target	Weight		
Chief Financial Officer and CEO of RTI	Group Net Financial Position EBIT of Radio Business Unit EBIT of Digital Business Unit Objective ESG	30% 30% 30% 10%		
Director of Institutional and Legal Affairs and Strategic Analysis	Costs of the Institutional and Legal Affairs and Strategic Analysis Department Objective ESG	90%		
Director of Human Resources, Operations, Technologies and Provisioning	Operating costs of the Operations Area Cost of labour Italy Costs & investments of the Technology Dept. Procurement savings Objective ESG	25% 25% 20% 20% 10%		
CEO of Publitalia'80, Chairman of Digitalia'08, CEO and Chairman of MFE Advertising and Chairman of	Consolidated advertising revenues Concessionaire costs	75% 15%		
Publiespaña	Objective ESG	10%		

To each indicator, the performance-payout correlation scale is applied, which may cancel, reduce or increase by up to 125% the payout associated with the achievement of each objective.

The target performance objective of each economic - financial indicator is represented by the annual budget value, which is associated with a 100% payout. These values are not disclosed as they are price-sensitive information.

Plan clauses

The Plan regulation provides for a **malus** clause that gives the Company the right not to award the bonus, in whole or in part, in the event of deterioration of the Group's financial position and/or if the performance objectives were determined based on data that have subsequently proved to be manifestly incorrect. In the latter case, a **clawback** clause is also provided, which also applies if it is found that performance targets have been achieved on the basis of fraudulently falsified data.

Furthermore, if extraordinary circumstances occur that have a material impact on the importance and cohesion of the performance objectives, the Company's Board of Directors will be able to evaluate whether to make relevant adjustments to the final assessment of the correlation parameters and/or the performance objectives set, with the aim of keeping the substantive and economic content of the Plan unchanged.

Variable, long-term component

On 23 June 2021, the Shareholders' Meeting approved a medium-long-term incentive plan whose main objectives are as follows:

- to ensure the growth of the value of the Company by aligning the interest of management with those of the shareholders:
- to motivate management to achieve results that can be sustained over time;
- to ensure the loyalty of key personnel so that they remain within the Group;
- to ensure an adequate level of competitiveness of the compensation in the employment market
- to support the Environmental, Social and Governance Group Strategy

With the aim of continuing the process of improving the remuneration policies and systems undertaken in recent years, the plan is designed to keep a constant alignment with the international best practices and with the recommendations introduced by the Dutch Corporate Governance Code.

On 17 April 2024 the Board of Directors, upon the proposal of the Nomination and Remuneration Committee, considering the effectiveness of the plan, decided to submit to the Shareholders' Meeting of 19 June 2024 a new plan with analogue features and objectives.

The Plan is intended for the Chief Executive Officer and other Executive Directors and first and second line managers who hold strategically important positions, with a major impact on value creation for the Group and shareholders. The Recipients, of which there have been 30 on average in recent years, are selected by the Board of Directors on the proposal of the Nomination and Remuneration Committee. Starting from June 2024, consequently to the enlargement of the group, the inclusion of Mediaset España Directors with strategic impact on the long term value creation can be considered.

The plan consists in granting rights to receive free common A shares of MFE (so-called performance shares) at the end of a three-year vesting period, on condition of achieving pre-determined performance levels. More specifically, the plan provides for the attribution of base rights and of matching rights.

Base rights are determined depending on the choice of each recipient to assign one quarter or one half of the target bonus of his/her short-term incentive plan to the medium-long-term incentive system.

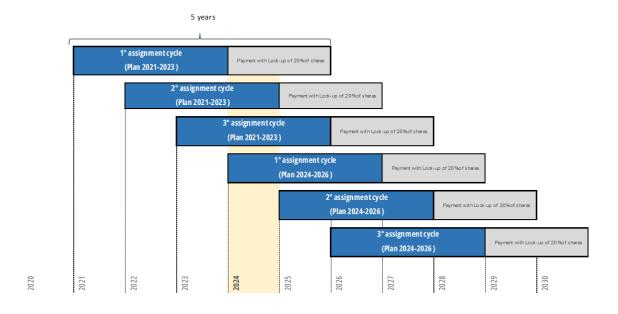
The beneficiary receives one additional matching right for each share received for the deferral of the short-term bonus.

The actual vesting of performance shares and shares granted as a matching right is subject to:

- continuity of the employment relationship during the three-year vesting period
- degree of achievement of the performance objectives of the plan.

The plan operates over three three-year granting cycles with assignment of the rights in the years 2024, 2025, and 2026 and provides, at the end of the 36-month vesting period, for a 24-month lock-up period for 20% of shares. This ensures that the interests of management are better aligned with the long-term interests of shareholders, as the total period for the vesting and holding of shares is five years.

The graph below shows the operating mechanism of the Plan. It should be noted that the Group did not initiate the third cycle of the 2018–2020 medium/long—term incentive plan following the failure to complete the cross-border merger of Mediaset S.p.A and Mediaset España into MFE and due to the international public health emergency. Upon the proposal of the Nomination and Remuneration Committee and in consideration of the negative impact of these events of the Group's economic and financial results, the Board of Directors of Mediaset S.p.A. approved the suspension of the 2020-2022 cycle.



In 2024, the rights relating to the first three-year cycle of the LTI new plan will be allocated. In addition, the shares related to the first cycle of the 2021-2023 plan will be attributed.

Objectives set for the Chief Executive Officer and for the other Executive Directors

For all recipients, the plan sets out the following performance objectives:

Performance objectives

the Plan unchanged.

Indicator	Weight
Adjusted Three-year Group net profit ⁵⁷	40%
Three-year Group Free Cash Flow	40%
Relative TSR as compared to a reference panel of 4 other media companies	10%
ESG objective: Managerial Gender Balance & CO ₂ Emissions	10% (5% Gender Balance, 5 % CO ₂ Emissions)

For economic and financial indicators, the performance achieved will be determined according to the three-year target defined by the multi-year plans approved by the Board of Directors.

As for the market-based indicator, the performance achieved will relate to the positioning of the Company's TSR compared to that of companies included in the sample of 4 other European media competitors, consisting of TF1, Prosieben, Metropole Television and iTV. In particular, the performance under this indicator will be calculated based on the positioning of MFE's TSR, as reported in the following table:

MFE's Positioning	Performance
Best TSR	125%
2 nd TSR	100%
3 rd TSR	85%
4 th TSR	60%
5 th	0%

The TSR is calculated with the weighted averages of the TSR of MFE A and MFE B shares, according to their weight on the composition of the share capital.

⁵⁷ "Adjusted Group Net Result" means the net profit of the Group, as potentially adjusted, on the basis of the application of the "dividend method" (instead of the "equity method") in reporting the accounting value of investee companies over which MFE exercises significant influence. Such adjustment can be made by the Board of Directors for the purposes of this Plan only and to substantially maintain the economic content and the incentivisation objectives of

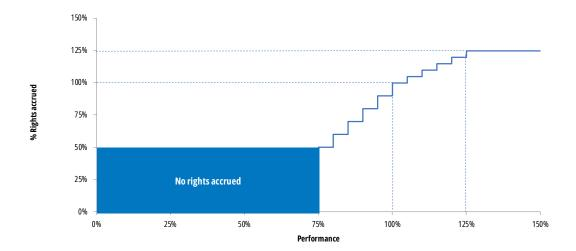
Regarding the Gender Balance objective, performances will be calculated as shown in the following table

Performance	Performance
Gender Balance Target + 1%	125%
Gender Balance Target + 0.5%	115%
Gender Balance Target	100%
Gender Balance Target – 0.5%	85%
Gender Balance Target - 1%	60%
Gender Balance Target – 1.5%	0%

For the first three years cycle (2024-2026), the gender balance target is established as an incidence of the female gender on the management population equal to 32%.

With reference to CO₂ Emissions, the performance achieved will be determined in reference to the three-year target defined by the Board of Directors, which for the first three years of the plan is established as a 25% reduction in emissions.

The medium/long-term incentive system rewards a performance range (calculated as the average weighted performance of the three objectives) between 75% and 125%, corresponding respectively to the vesting of 50% and 125% of the assigned rights. In the event of intermediate results, a share of the rights will vest.



Plan clauses

The LTI regulation includes a **malus** clause that allows the Company not to award or pay out, in whole or in part, any shares that have not vested, if the financial or balance sheet situation of the Group deteriorates significantly. In addition, there are **claw-back** clauses in the event that the rights mature on the basis of data that turn out to be incorrect or forged.

Furthermore, if extraordinary circumstances occur that have a material impact on the importance and cohesion of the performance objectives, the Company's Board of Directors will be able to evaluate whether to make relevant adjustments to the final assessment of the correlation parameters and/or the performance objectives set, with the aim of keeping the substantive and economic content of the Plan unchanged.

Benefits

To complement the compensation package, MFE offers **non-monetary benefits** mostly in the area of social security and assistance and to supplement the provisions of national employment agreements: supplementary health care plan, insurance for accidents, life and permanent disability caused by illness, company vehicle. In keeping with best practices, a third-party civil liability insurance policy (D&O) is also offered to Executive Directors covering their duties in their capacity both as managers and directors.

Pension Schemes

The Executive Directors receive the pension contribution in accordance with the provisions of the legislation in force in Italy, in proportion to their annual remuneration. Contributions are paid to the National Institute of Social Security (INPS), that will pay a pension when the pension requirements are met. The Company integrates the legal treatment through the payment of € 7,200 per year to a private supplementary pension fund.

Other payments

The Executive Directors, with the exception of the Chief Executive Officer, are the beneficiaries of a non-compete agreement which provides for a consideration paid annually and based on the duration and scope of the obligation derived from the agreement. By this agreement, beneficiaries undertake not to perform their activity in competition with those carried out within the sphere of their responsibilities in the Group, in Italy and in foreign countries where the Group has operations, under penalty of returning what the director received under the non-compete agreement.

These agreements, that are entered into during the working relationship, have been in force for several years. The Company has established that starting from 2017 any new non-compete agreements signed will provide for the payment to be made at the end of the employment relationship, at which time the non-competition constraint will become effective.

No payment is envisaged of discretional bonuses rewarding performance that refer to previously planned objectives, which will be managed through short and long-term incentive plans.

In the event an Executive Director has to be rewarded for the exceptional results obtained as part of extraordinary transactions (concerning for example revision of the Group's scope), such decision will be the subject of a specific resolution by the Board of Directors, without the participation of the Executive Directors themselves, after having

received the opinion of the Nomination and Remuneration Committee. However, payments cannot exceed the annual target value under the short-term incentive system.

Pay mix

The following graphs illustrate the overall pay mix, target and maximum, of the Chief Executive Officer and of the other Executive Directors, determined by the remuneration components described in the previous paragraphs.

The pay mix composition is shown in the different scenarios that may occur:

- based on the individual choice of the short-term incentive share (SIA) to be allocated to the medium/long-term incentive system (LTI);
- based on the values that the short and medium-long-term incentive can take, based on the performance obtained.

For the purposes of the representation, full satisfaction of the conditions for access to the incentive system are assumed, excluding therefore any ex-ante penalties on the target.

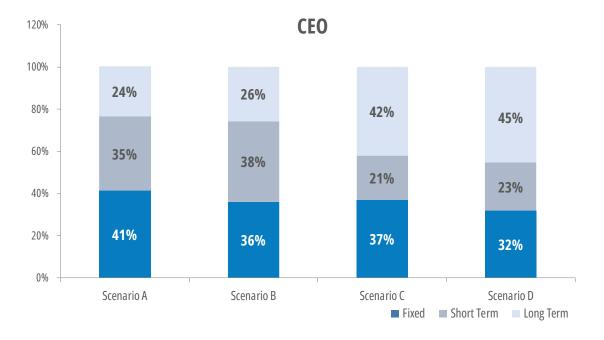
More specifically, the pay mix results of the following four cases are presented:

		Performance of Variable Incentive Systems						
		Target	Maximum					
Share of SIA Illocated to LTI	25%	Scenario A	Scenario B					
Share allocate	50%	Scenario C	Scenario D					

If the company-wide or individual objectives are not met or are insufficiently met, both the short- and medium/long-term variable components can be completely cancelled, which means that remuneration will comprise the fixed components only.

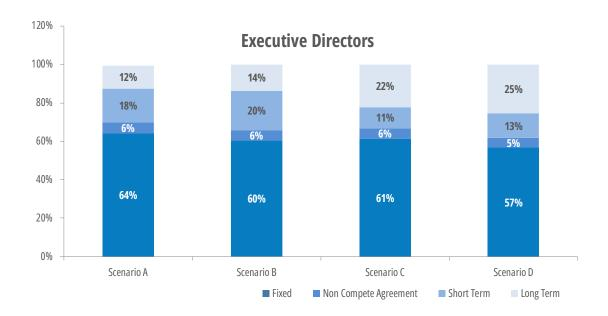
Pay-mix of the Chief Executive Officer

The following graphs show the overall pay-mix of the Chief Executive Officer in the four scenarios examined.



Pay-mix of other Executive Directors

As in the previous paragraph on delegated bodies, the following graphs show the overall pay-mix of the Executive Directors in the four scenarios examined.



Pay in the event of the termination of a position or work relationship

As managers of the Company, the Executive Directors have a permanent contract related to their employment relationship in MFE's subsidiaries. The Company policy is to not set in advance the financial aspects of any early termination of the work relationship or mandate. However, consistently with market practice, it is provided that the compensation paid in case of termination/resolution of the work relationship does not exceed 12 months of overall compensation, in addition to the amounts provided for by the applicable legislation on termination of employment in case the respective member is an employee of the Company⁵⁸. In this respect, the methods for determining the amount to be disbursed under the Medium/Long–Term Incentive Plan are described in the Plan Regulations. The Regulations determine that a terminated employee can be classed as a bad leaver or a good leaver depending on the reason that their employment was terminated, which then affects their payout levels.

Remuneration of Chairman and Non-Executive directors

Currently, the Non-Executive Directors receive a fixed annual remuneration for the office of Non-Executive Directors and an additional remuneration for the participation in internal board committees.

There is no variable compensation component.

The fixed annual remuneration is equal to 40,000 euros, (raised to 60,000 for the Chairman) to which a fee of 40,000 euros (raised to 50,000 for the Chairmen) is added for the members of each internal board committee. The members of the Board of Directors are entitled, pursuant to the Articles of Association, to the reimbursement of expenses made for office reasons. With reference to the Chairman, as part of the overall revision agreement of the form of the employment relationship reached in July 2018⁵⁹, the current remuneration package was defined with the provision of an additional fixed component paid by Mediaset S.p.A. and some benefits⁶⁰.

Pension contributions are recognized to Non-Executive Directors in accordance with the legislation in force in Italy. In the event of early termination of the mandate, no severance treatment is provided. A third-party civil liability insurance policy (D&O) is also offered to Non-Executive Directors covering their duties.

⁵⁸ This amount includes the indemnity related to the notice period which is from 8 to 12 months on the basis of the years of seniority in the Company, in addition to a supplementary indemnity up to 24 months.

⁵⁹² As announced to the market on 27 July 2018, as part of the agreement to terminate the executive employment contract of Fedele Confalonieri, an "end-of-office severance package" was agreed in advance and by exception, payable when the Chairman should cease to hold or not be renewed in his current position. This amount, equal to € 8.5 million gross, was also set in recognition of the extraordinary contribution that the Chairman has made to the Group since its foundation.

⁶⁰ The amount relating to this additional component is equal to € 1.8 million. Further information is available in the press release dated 27 July 2018, available on the MFE Corporate website.

REMUNERATION REPORT

Report on the Remuneration paid

The Remuneration Report provides a description of the implementation of the policy for 2023 for the Chairman, the Chief Executive Officer and the other Executive and Non-Executive Directors, considering transparency and compliance with the laws and regulations currently in force.

No deviations or derogation from the decision-making process for the implementation of the Remuneration Policy approved by the Shareholders' Meeting on 7 June 2023 has taken place in 2023. Therefore, the total remuneration paid has been consistent with the approved Remuneration Policy, which has contributed to the long-term performance of the Company. In particular, the use of a variable component of the remuneration, split into a short-term (which embodies also environmental, social and governance sustainability goals) and a medium-long-term (share-based) component, makes the Remuneration Policy consistent with the creation of sustainable value for its shareholders and the growth of the market price of MFE's shares. For the drafting of this Remuneration Report, in order to take into account the outcome of the 2023 meeting vote, characterized by 69.45% of votes in favour, the methods of representation of the information were re-analysed with the aim of always guaranteeing maximum transparency and communication. At present, the level of disclosure is the maximum possible which allows to balance a high level of information and transparency with the protection of price sensitive company information. The following paragraphs show the performance levels achieved with respect to the individual objectives of the short and medium-long-term variable components, identified in coherence with the group strategy.

First and Last Name	Office	Fixed Compensation in MFE	Compensation form participation in Committees in MFE	Fixed Compensation from subsidiaries and associates	participation in Committees froma	Variable Compensation	Variable non equity Compensation (Bonus)	Pension***	Non-monetary benefits	Total	Fair Value of equity compensation
F. Confalonieri	CH.	60,000		1,901,250	28,000			18,163	15,397	2,022,810	
P.S. Berlusconi	CEO	1,040,000		384,954	*	620,000		113,704	19,950	2,178,608	319,321
S. Bariatti	NON EX. DIR.	40,000	50,000					3,600		93,600	
M. Berlusconi	NON EX. DIR.	40,000						6,400		46,400	
M. Brogi	NON EX. DIR.	40,000	70,000					4,464		114,464	
R. Cappiello	NON EX. DIR.	40,000	20,000					2,552		62,552	
Villeneuve	NON EX. DIR.	40,000	30,000							70,000	
G. Gallazzi	NON EX. DIR.	40,000	20,000					14,016		74,016	
M. A. Giordani	EX. DIR.	40,000		1,152,571	* 24,000	248,000		448,247	9,465	1,922,283	127,729
G. Nieri	EX. DIR.	40,000		1,102,387	* 16,000	179,251		412,891	9,005	1,759,534	95,796
D. Pellegrino**	NON EX. DIR.	40,000								40,000	
A. Piccinino	NON EX. DIR.	40,000	50,000					14,400		104,400	
N. Querci	EX. DIR.	40,000		1,195,468	* 20,000	276,660		478,738	13,231	2,024,098	51,889
S. G. Sala	EX. DIR.	40,000		1,902,388	*	460,126		687,857	19,935	3,110,306	287,389
C. Secchi	NON EX. DIR.	40,000	40,000					12,800		92,800	

Ch.=Chairman; Non Ex. Dir.=Non Executive Director; Ex. Dir.=Executive Director

Pay mix level are represented in the specific paragraph below

^{*}It includes the Fixed Remuneration as an employee, the Non-Competition Agreement and the emoluments received in subsidiaries of MFE

^{**} Payment order in favor of Fininvest Spa

^{***} For employment relationships, it includes the portion relating to "TFR", equal to 6.90% of the overall remuneration, provided for by Italian law

Fixed component

In the financial year 2023, a fixed remuneration consistent with the approved Remuneration Policy was paid to the Chairman, the Executive Directors and the Non-Executive Directors.

Short-term variable component

The 2023 financial year was characterized by the achievement of positive results for the Group, which, also thanks to its increasing international dimension, was able to confirm the positive results of last year despite the adverse market elements, such as the complex geopolitical situation, the BCE policy of increasing the interest rates and the inflation effects.

The application of the short-term incentive system for the Chief Executive Officer and for the Executive Directors fully reflects the good performances achieved: as part of the annual incentive system, both parameters relating to the Group's results were exceeded, resulting in the application of full targets. Likewise, good performances were achieved on all objectives assigned within the system. The ESG objectives introduced in the management incentive system have been fully achieved, testifying to the growing attention and sensitivity that the Group attributes to these issues.

The following table summarises the performance and payout achieved during the year for each individual target assigned to the CEO and to each Executive Director;

Position		Target	Weight	Performance	Payout
	Comme EDIT		,F0/	4670	4250/
CEO	Group EBIT	D. 101	45%	167%	125%
	Group Net Financial	Position CO2 Emissions	45% 2.5%	105%	125% 125%
		Female managers	2.5%	100%	100%
	Scorecard ESG:	ESG Training Hours	2.5%	192%	125%
		Employees with ESG-related SIA targets	2.5%	102%	110%
Chief Financial Officer and CFO of	Group Net Financial	Position	30%	105%	125%
Chief Financial Officer and CEO of RTI	EBIT of Radio Busine	ess Unit	30%	291%	125%
KII	EBIT of Digital Busin	ess Unit	30%	121%	125%
		CO2 Emissions	2.5%	106%	125%
	Scorecard ESG:	Female managers	2.5%	100%	100%
	Scorecard ESG.	ESG Training Hours 2.5%		192%	125%
		Employees with ESG-related SIA targets	2.5%	102%	110%
	Costs of the Instituti	onal and Legal Affairs and Strategic Analysis Department	90%	104%	120%
Director of Institutional and Legal	Scorecard ESG:	CO2 Emissions	2.5%	106%	125%
Affairs and Strategic Analysis		Female managers	2.5%	100%	100%
		ESG Training Hours	2.5%	192%	125%
		Employees with ESG-related SIA targets	2.5%	102%	110%
			250/	4020/	4450/
Director of Human Resources,	Operating costs of th	e Operations Area	25%	103%	115%
Operations, Technologies and	Cost of labour Italy		25%	101%	105%
Provisioning	Costs & investments	of the Technology Dept.	20%	102%	110%
	Procurement saving	5	20%	114%	125%
		CO2 Emissions	2.5%	106%	125%
	Scorecard ESG:	Female managers	2.5%	100%	100%
	Scorecard ESG.	ESG Training Hours	2.5%	192%	125%
		Employees with ESG-related SIA targets	2.5%	102%	110%
			750/	1000/	40000
		ising revenues indexed to market	75%	100%	100%
CEO of Publitalia'80, Chairman of	Concessionaire cost		15%	101%	105%
Digitalia'08, CEO and Chairman of		CO2 Emissions	2.5%	106%	125%
MFE Advertising and Chairman of Publiespaña	Scorecard ESG:	Female managers	2.5%	100%	100%
rubilespalia		ESG Training Hours	2.5%	192%	125%
		Employees with ESG-related SIA targets	2.5%	102%	110%

We explain in the table below the level of achievement linked to the sustainability objectives:

	Objective	Actual
CO ₂ Emissions	-82 tCo ₂ (2,945)	-166 tCo ₂ (2,779)
Female managers	29%	29%
ESG Training Hours	3300	6352
Employees with ESG-related SIA targets	35	40

Medium long-term variable component

During 2023, on 01 August, in implementation of the third cycle of the 2021-2023 Medium / Long Term Plan, whose conditions are described in the 2023 Remuneration Policy, the Company's Board of Directors assigned 543,690 A rights and 389,247 B rights to the Chief Executive Officer and the Executive Directors, in addition to 617,316 A

rights and 414,851 B rights assigned to them in 2022 and 171,045 rights assigned in 2021. The rights assigned will vest at the end of the vesting period, only after verifying the persistence of the working relationship and depending on the achievement of the performance targets set in the regulation (3-year Group Net Profit, 3-year Group Free Cash Flow, TSR).

The Company, as deliberated by the Board of Directors on 8th September 2020, did not initiate the third cycle of the 2018–2020 medium/long–term incentive plan following the failure to complete the cross-border merger of Mediaset S.p.A and Mediaset España into MFE and due to the international public health emergency. Therefore, no MFE shares were issued or purchased to be used for the incentive plan.

The following table shows the details of the rights and financial instruments assigned under the medium-long term incentive system:

			assigno preceding not ves	al instruments ed during the g financial years ted during the uncial year			Financial instruments assigned during the year			vested durin	nstruments gthe financial chat can be buted	Financial instruments for the financial year
First and last name	Plan	Number and type **		Vesting Period	Number and type **	Fair value at the allottment date	Vesting Period	Allottment date	Market Price at the allottment date	Number and type	Value at maturity date	Fair Value
	21-23 3rd cycle				196,811	2.3885	01/08/2023-31/08/2026	01/08/2023	2.5405			156,694
	21-23 3rd cycle				140,904	3.4625	01/08/2023-31/08/2026	01/08/2023	3.5485			162,627
Pier Silvio Berlusconi	21-23 2nd cycle	223,463	A	14/07/2022-31/07/2025								154,711
	21-23 2nd cycle	150,172	В	14/07/2022-31/07/2025								152,024
	21-23*1stcycle	37,800		14/09/2021 - 30/09/2024								159,579
	21-23 3rd grde				78,724	2.3885	01/08/2023 -31/08/2026	01/08/2023	2.5405			62,677
	21-23 3rd gyde				56,362	3.4625	01/08/2023 -31/08/2026	01/08/2023	3.5485			65,051
Marco Giordani	21-23 2nd cycle	89,385	A	14/07/2022-31/07/2025								61,884
	21-23 2nd cycle	60,069	В	14/07/2022-31/07/2025								60,810
	21-23*1stcycle	30,240		14/09/2021 - 30/09/2024								127,663
	21-23 3rd cycle				59,043	2.3885	01/08/2023 -31/08/2026	01/08/2023	2.5405			47,008
	21-23 3rd gde				42,271	3.4625	01/08/2023 -31/08/2026	01/08/2023	3.5485			48,788
Gina Nieri	21-23 2nd cycle	67,039	A	14/07/2022 - 31/07/2025								46,413
	21-23 2nd cycle	45,052	В	14/07/2022-31/07/2025								45,608
	21-23*1stqde	22,680		14/09/2021-30/09/2024								95,747
	21-23 3rd cycle	12,700		111072021 301072021	31,982	2.3885	01/08/2023 -31/08/2026	01/08/2023	2.5405			25,463
	21-23 3rd gde				22,896	3.4625	01/08/2023 -31/08/2026	01/08/2023	3.5485			26,426
Niccolo' Quer ci		36.312	A	14/07/2022 - 31/07/2025	22,070	3,4023	01/00/2023 -31/00/2020	01706/2023	3,3403			25.140
	21-23 2nd cycle		A									
	21-23 2nd cycle	24,403	В	14/07/2022-31/07/2025								24,704
	21-23*1styde	12,285		14/09/2021 - 30/09/2024								51,863
	21-23 3rd cycle				177,130	2.3885	01/08/2023 -31/08/2026	01/08/2023	2.5405			141,025
Stefano Sala	21-23 3rd cycle				126,814	3.4625	01/08/2023 -31/08/2026	01/08/2023	3.5485			146,364
	21-23 2nd cycle	201,117	A	14/07/2022-31/07/2025								139,240
	21-23 2nd cycle	135,155	В	14/07/2022-31/07/2025								136,822
	21-23*1st gde	68,040		14/09/2021-30/09/2024								287,242
	21-23 3rd cycle				470,375	2.3885	01/08/2023-31/08/2026	01/08/2023	2.5405			374,497
Others	21-23 3rd cycle				336,763	3.4625	01/08/2023-31/08/2026	01/08/2023	3.5485			388,681
oules	21-23 2nd cycle	507,813	A	14/07/2022-31/07/2025								351,576
	21-23 2nd cycle	341,255	В	14/07/2022-31/07/2025								345,464
	21-23*1stcycle	193,725		14/09/2021-30/09/2024								817,842

^{*} As for the rights already assigned under 2021 Incentive Plan, the Board decided that each right assigned is considered a category B right and a category A right is attributed for each of them.

^{**} The Company, as deliberated by the Board of Directors on 8th September 2020, did not initiate the third cycle of the 2018–2020 medium/long_term incentive plan following the failure to complete the cross-border merger of Mediaset S.p.A and Mediaset España into MFE and due to the international public health emergency.

Other payments

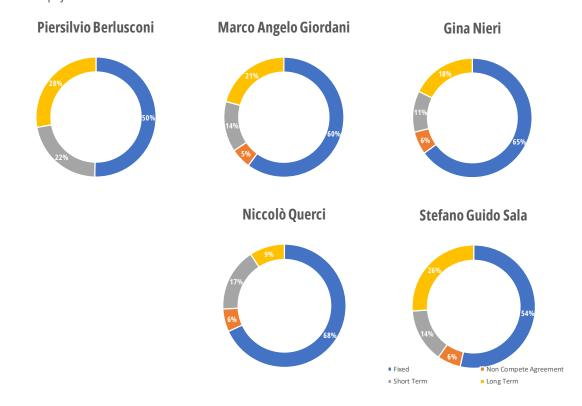
In the 2023 financial year, the amounts under the Non-Competition agreement were paid to the Executive Directors in accordance with the Remuneration Policy approved by the Shareholder's Meeting on 7 June 2023.

No one-off bonuses were paid during the year.

The company and the subsidiaries have not granted any loans, advances or guarantees to any board member of MFE. In addition to this, no claims for the repayment, wholly or in part, of a bonus have taken place.

Pay mix

The final paymix levels are as follow:



Comparison between the compensation of Directors, the results of the Group and the average compensation of employees

This paragraph draws a comparison between the compensation of the Directors of the Company, the economic and financial performance of the Group, the average compensation of the Group's employees and the pay ratio over the past 5 years.⁶¹

The Remuneration of the Executive Directors is confirmed substantially in line with the previous year, with a slight increase which reflects the achievement of good corporate performances characterized in particular by a growth in operating profitability both at Group level and for the Italian perimeter, where their operational responsibilities

⁶¹The pay ratio is calculated by comparing the remuneration components of the CEO (fixed remuneration, variable remuneration, medium-long term component paid during the year valued at fair value) compared to the average remuneration of the employees (calculated by adding the fixed remuneration, variable remuneration, medium/long term paid during the year valued at fair value).

are primarily concentrated. The remuneration received by the CEO increased due to the improvement in the Group's operating profitability, a performance rewarded within the short-term variable incentive system, with a consequent effect also on the pay ratio⁶².

The short-term incentive system is therefore confirmed an effective tool for direct connection between remuneration and performance.

	% change	2023	2022	2021	2020	2019
Performance Gruppo Mediaset						
Group Revenues	0%	2810.40	2801.20	2914.30	2636.80	2925.70
EBIT Itay	66%	147.20	88.50	192.10	38.50	91.30
Group EBIT	8%	302.30	280.10	418.00	269.70	354.60
Group Net Profit	-4%	209.20	216.90	374.10	139.30	190.30
Group Free Cash Flow	-24%	279.60	366.20	507.00	311.80	265.90
Directors Remuneration						
Piersilvio Berlusconi	10%	3,002,917	2,738,497	2,202,411	1,668,777	2,207,214
Marco Angelo Giordani	3%	1,823,757	1,775,484	2,005,892	1,401,269	1,816,316
Gina Nieri	2%	1,609,026	1,576,478	1,785,527	1,364,455	1,613,449
Niccolo' Querci	1%	1,667,795	1,645,145	1,836,832	1,478,053	1,727,100
Stefano Guido Sala	3%	3,264,683	3,161,234	3,433,222	2,506,447	3,262,961
Fedele Confalonieri	1%	1,961,250	1,935,000	1,905,000	1,875,000	1,875,000
Marina Berlusconi	0%	40,000	40,000	40,000	40,000	40,000
Marina Brogi	0%	40,000	40,000	40,000	40,000	40,000
Stefania Bariatti	0%	40,000	40,000	40,000		
Raffaele Cappiello	0%	40,000	40,000	40,000	40,000	40,000
Costanza Esclaplon De Villeneuve	0%	40,000	40,000	40,000	40,000	40,000
Giulio Gallazzi	0%	40,000	40,000	40,000	40,000	40,000
Alessandra Piccinino	0%	40,000	40,000	20,000		
Danilo Pellegrino	0%	40,000	40,000	40,000	40,000	40,000
Carlo Secchi	0%	40,000	40,000	40,000	40,000	40,000
Average Employee Compensation	-1%	63,316	64,271	63,815	62,321	62,924
Day Patio						
Pay Ratio		47	43	35	27	35

^{*} From 2023 the average remuneration of employees is included in the calculation perimeter of Grupo Audiovisual Mediaset España following the integration into MFE.

⁶² From 2023 the average remuneration of employees is included in the calculation perimeter of Grupo Audiovisual Mediaset España following the integration into MFE